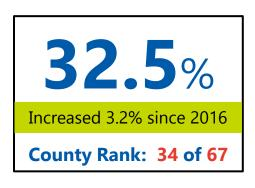
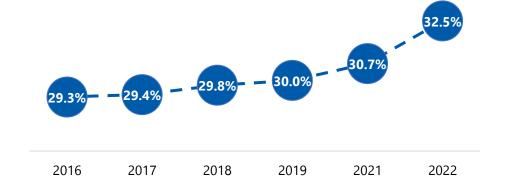
DEGREE ATTAINMENT PROFILE

Hernando County



Residents aged 25-64 with a high-quality degree





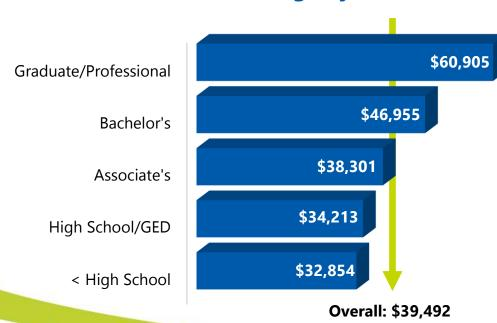
Statewide Rankings, Selected Criteria

Attainment Rate				
Rank	County	AA+		
32	St. Lucie	36.9%		
33	Charlotte	34.2%		
34	Hernando	32.5%		
35	Marion	32.0%		
36	Polk	31.9%		

Attainment Rate by Population				
Rank	County	Total Pop.	AA+	
25	Clay	217,314	40.5%	
26	Okaloosa	206,301	46.7%	
27	Hernando	193,551	32.5%	
28	Charlotte	185,835	34.2%	
29	Santa Rosa	183,367	44.3%	

Pei	Percent Living Below Poverty Level				
Rank	County	% Below	AA+		
27	Broward	12.4%	47.5%		
28	Gilchrist	12.4%	24.0%		
29	Hernando	12.5%	32.5%		
30	St. Lucie	12.5%	56.2%		
31	Osceola	13.4%	39.9%		

Median Earnings by Education/Training Level



An annual dividend is paid to workers with education beyond a high school diploma or equivalency. In Hernando County, a worker with a bachelor's degree earns 37.2% more per year than a worker with a high school education.







