DEGREE ATTAINMENT PROFILE

PLANit Sarasota LCAN



Local College Access Networks



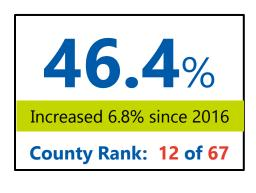
Local College Access Networks (LCANs) are organizations made up of community leaders who come together to create solutions and form partnerships to support local talent development. Currently, over 83% of Floridians are supported by an LCAN.

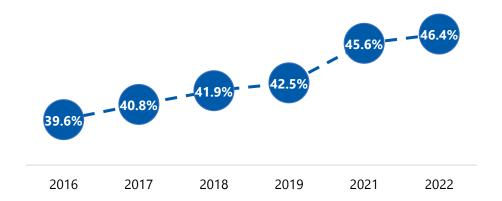


Serving Sarasota County

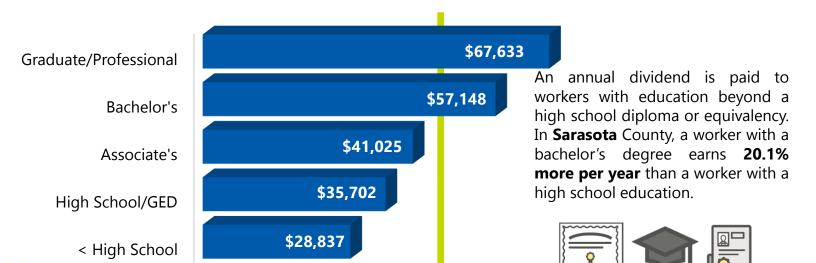
https://edfoundationsrq.org/planit-sarasota/

Residents aged 25-64 with a high-quality degree





Median Earnings by Education/Training Level



Overall: \$44,214



DEGREE ATTAINMENT PROFILE

State of Florida



Residents aged 25-64 with a high-quality degree and/or credential

Degrees + Credentials*

54.5%

Increased 7.6% since 2016

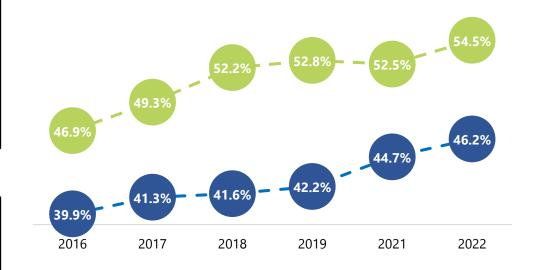
U.S. Rank: 24 of 50

Degree Attainment

46.2%

Increased 6.3% since 2016

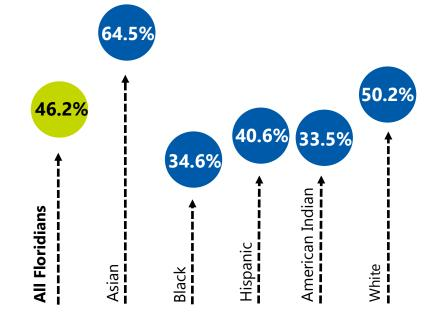
U.S. Rank: 28 of 50



^{*}An estimated 8.3% of Florida residents and 7.8% of U.S. residents hold a workforce-relevant short-term credential, according to the Lumina Foundation. Short-term credential data are not yet available at the county level.

While 46.2% of Floridians possess a two-year degree or higher...

...differences in attainment exist by race and ethnicity.





DEGREE ATTAINMENT PROFILE

State of Florida



Degree attainment by county and age group

County	25-34	25-64
Alachua	64.2%	60.3%
Baker	25.9%	23.3%
Bay	37.3%	39.5%
Bradford	16.7%	19.1%
Brevard	45.6%	47.7%
Broward	49.7%	47.5%
Calhoun	9.5%	15.3%
Charlotte	30.6%	34.2%
Citrus	31.7%	29.3%
Clay	41.1%	40.5%
Collier	38.4%	42.9%
Columbia	22.7%	25.5%
DeSoto	14.2%	15.8%
Dixie	19.1%	15.5%
Duval	44.5%	43.2%
Escambia	40.9%	40.3%
Flagler	36.3%	40.3%
Franklin	14.3%	23.2%
Gadsden	21.0%	26.3%
Gilchrist	22.7%	24.0%
Glades	19.2%	16.3%
Gulf	18.8%	28.5%
Hamilton	8.4%	15.5%

	05.04	05.64
County	25-34	25-64
Hardee	13.6%	16.6%
Hendry	31.7%	19.5%
Hernando	30.7%	32.5%
Highlands	24.6%	28.6%
Hillsborough	50.7%	48.2%
Holmes	15.5%	17.0%
Indian River	42.0%	42.6%
Jackson	16.3%	21.5%
Jefferson	22.9%	25.7%
Lafayette	17.2%	12.7%
Lake	40.4%	38.6%
Lee	38.2%	38.0%
Leon	60.0%	57.7%
Levy	24.7%	28.4%
Liberty	10.2%	20.9%
Madison	21.9%	24.8%
Manatee	39.4%	42.0%
Marion	27.4%	32.0%
Martin	36.2%	45.2%
Miami-Dade	49.2%	45.5%
Monroe	43.9%	45.0%
Nassau	32.9%	38.8%
Okaloosa	47.5%	46.7%

County	25-34	25-64
Okeechobee	20.1%	25.2%
Orange	53.1%	50.7%
Osceola	38.9%	39.9%
Palm Beach	45.9%	48.1%
Pasco	39.5%	40.5%
Pinellas	49.0%	48.2%
Polk	30.0%	31.9%
Putnam	14.2%	19.4%
St. Johns	52.6%	58.4%
St. Lucie	37.9%	36.9%
Santa Rosa	41.9%	44.3%
Sarasota	43.2%	46.4%
Seminole	56.0%	56.2%
Sumter	18.2%	31.7%
Suwannee	17.9%	23.0%
Taylor	15.8%	21.1%
Union	16.7%	19.9%
Volusia	39.6%	40.0%
Wakulla	28.8%	27.1%
Walton	37.1%	42.2%
Washington	15.4%	18.7%
Florida	44.8%	44.1%
U.S.	48.6%	46.5%

Data Notes

- Degree attainment, total population, and overall poverty rate: U.S. Census Bureau, American Community Survey 5-Year Estimates, 2022.
- Workforce credential and industry certification attainment: Lumina Foundation Stronger Nation Report, 2022.
- Degree attainment by race/ethnicity: U.S. Census Bureau, 2022 American Community Survey PUMS file.
- Earnings by educational attainment: U.S. Census Bureau, American Community Survey 5-Year Estimates, 2022. Data for population age 25+; Associate's data includes those earners with some college; Multi-county values calculated from population-weighted median earnings.

All statistics are for residents aged 25-64 unless otherwise noted. 2020 data was omitted as it did not meet quality standards.

The Florida College Access Network leads the collaborative movement to ensure every Floridian achieves an education beyond high school and a rewarding career. We envision a Florida working together where education is the pathway to economic mobility for all.



For more information, please visit <u>www.floridacollegeaccess.org</u>.